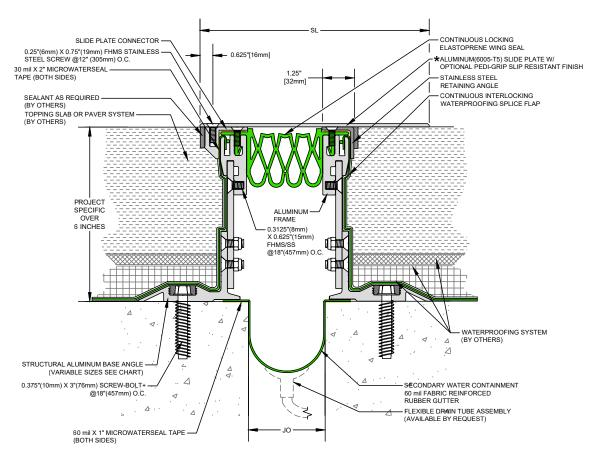
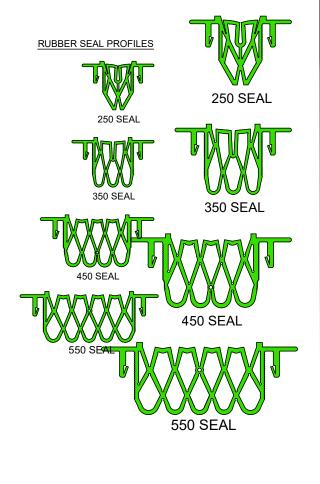
Model	Nominal Slide Plate Widt		e Width	Thermal Movement (JO _T)			Seismic Movement (JOs)				Total (JO△)			
Number	(NOV)		(SW _N)		Minimum		Maximum		Minimum		Maximum		Movement	
SSC-250-P	1.50	8	6.50	165	0.75	19	2.50	64	0.75	19	3.25	83	2.50	64
SSC-350-P	2.00	57	7.50	191	1.00	25	3.50	89	1.00	25	4.25	108	3.25	83
SSC-450-P	3.00	76	8.50	216	1.50	38	4.50	114	1.50	38	5.50	140	4.00	102
SSC-550-P	4.00	102	9.50	241	1.50	38	5.50	140	1.50	38	6.50	165	5.00	127

Dimension shown in inches (bold) and millimeters. JO = Joint Opening. SL = Sight Line. Color Options for rubber seals are Black or Special Order Gray.

Waterproofing Membrane Compatibility - confirm with membrane manufacturer grade of rubber to be used on waterproofing splice flap.

Elevation Tolerence- Surface areas two feet on each side of the expansion joint opening shall have identical elevations creating flush slab-to-slab transition.





RUBBER SEAL PROFILES

SSC Pedestrian Series Adjustable Height Expansion Joint

(Slab-to-Slab)



50 MM WAY PENDERGRASS, GA. 30567 706-824-7500 PHONE 800-241-3460 TOLL FREE 706-824-7501 FAX

www.mm-usa.com

WALLAND MINE COM

RIGHTS OF DESIGN

All rights of design, detail, engineering and/or invention contained herein are the property of MM Systems Corporation and hereby reserved and are not to be reproduced or provided to any other party. MM Systems Corporation reserves the right to amend or withdraw any information contained herein without notice and will not be liable for any inaccuracy or ambiguity of said information.

Split Slab Covered Membrane Expansion Joint

SSC Pedestrian Series / Adjustable Height

Drawn by:	Scale:				
DMW	NTS				
SHT. 1 OF 2	Issue Date: 02-13-2019				

41250-06

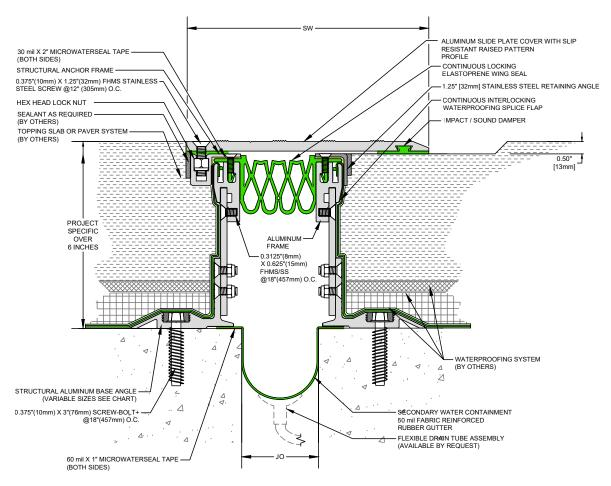
Drawing Number:

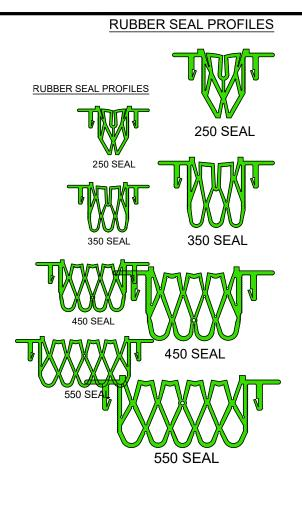
Model	Nominal Slide Plate Width		Thermal Movement (JO₁)			Seismic Movement (JOs)				Total (JO∆)				
Number	(JO _N)		(SW _N)		Minimum		Maximum		Minimum		Maximum		Movement	
SSC-250-V	1.50	8	7.00	178	0.75	19	2.50	64	0.75	19	3.25	83	2.50	64
SSC-350-V	2.00	57	8.00	203	1.00	25	3.50	89	1.00	25	4.25	108	3.25	83
SSC-450-V	3.00	76	9.25	235	1.50	38	4.50	114	1.50	38	5.50	140	4.00	102
SSC-550-V	4.00	102	10.25	260	1.50	38	5.50	140	1.50	38	6.50	165	5.00	127

Dimension shown in inches (bold) and millimeters. JO = Joint Opening. SL = Sight Line. Color Options for rubber seals are Black or Special Order Gray.

Waterproofing Membrane Compatibility - confirm with membrane manufacturer grade of rubber to be used on waterproofing splice flap.

Elevation Tolerence - Surface areas two feet on each side of the expansion joint opening shall have identical elevations creating flush slab-to-slab transition.





SSC Vehicular Series Adjustable Height Expansion Joint

(Slab-to-Slab)



50 MM WAY PENDERGRASS, GA. 30567 706-824-7500 PHONE 800-241-3460 TOLL FREE 706-824-7501 FAX

www.mm-usa.com

For Spec-Data, Install Guides and other data visit www.mm-usa.com

RIGHTS OF DESIGN

All rights of design, detail, engineering and/or invention contained herein are the property of MM Systems Corporation and hereby reserved and are not to be reproduced or provided to any other party. MM Systems Corporation reserves the right to amend or withdraw any information contained herein without notice and will not be liable for any inaccuracy or ambiguity of said information.

Split Slab Covered Membrane Expansion Joint

SSC Vehicular Series / Adjustable Height

Drawn by:	Scale:				
DMW	NTS				
SHT. 2 OF 2	Issue Date: 02-13-2019				

41250-06

Drawing Number: